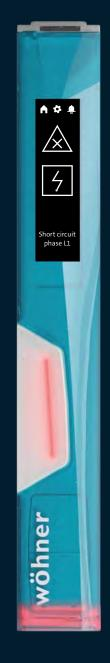


wöhner



ALLES MIT SPANNUNG

GAME CHANGER

The new motor starter with C14-Technology



C14-Technology



Space-saving

Diagnostics and process data

Interactive operation concept




Device versions

Basic systems

The C14-Technology delivers an extremely fast short-circuit handling. In case of a fault, the circuit protection takes place in 10 microseconds. It reacts faster than any fuse, and that happens with minimal let-through energy.

The new C14-Technology ensures the product is intrinsically safe. It can be switched on again after the short circuit has been cleared.


C14-TECHNOLOGY



INTRINSICALLY SAFE AND RESTARTING POSSIBLE

The short-circuit detection with the integrated measurement technology takes only 10 microseconds. Due to the extremely fast circuit protection and corresponding low I²t value, the device is only minimally stressed. C14-Technology enables coordination type 2 so the device remains ready for operation after short-circuit handling and can therefore be switched on again.

SPACE-SAVING





conventional design

DIAGNOSTICS AND PROCESS DATA

MOTUS® C14

SYSTEM ENVIRONMENT DIAGNOSTICS: MOTOR

Motor starting:

- check motor supply cable
- check load available

Motor mode:

- check asymmetrical load
- check overcurrent due to mechanical overload, wear or winding short-circuit

SYSTEM ENVIRONMENT DIAGNOSTICS: BUSBAR

- overvoltage
- undervoltage
- phase failure

SELF-DIAGNOSTICS

- by initial commissioning
- by restart after short circuit
- in case of overtemperature in the device

DATA LOGGING

- access to internal real-time data: current, voltage, power
- number of short circuits
- last fault messages
- last warning messages
- last process data before switching off
- data analysis, e.g. for predictive maintenance

READOUT VIA USB AND IO-LINK INTERFACE

- service data
- measurement technology data
- maintenance data

EASY OPERATION, EASY PARAMETERISATION



Icons immediately display type of errors in case of faults.

INTERACTIVE OPERATING CONCEPT INCLUDED

The interactive menu navigation of the commissioning assistant makes it easier to enter the parameters and immediately detects errors, preventing incorrect setup of the device to a minimum. Settings can be changed for the MOTUS®C14 Connect Plus directly by using the arrow keys on the device or, as by all device versions, via the user interface of the ServiceTool. Furthermore, parameterisation is possible via the communication interface.

The solution assistant displays possible error causes. Stored values can be retrieved from the data logging for error analysis and predictive maintenance.

Using the arrow keys, direct parameterisation is possible.

ALL ON THE SCREEN: THE DISPLAY OF THE MOTUS®C14 CONNECT PLUS



Mondaria Second

Fault message "short circuit"

- short circuit in motor or supply cable
- fault message "device switches off" (red device lighting)
- solution assistant indicates troubleshooting after pressing main button
- acknowledgement of the fault message via central control or directly on the main switch of the device

Warning and fault message "overtemperature"

- checking the permitted temperature of internal components by self-diagnostics
- warning message "temperature too high" (yellow device lighting)

Class 10A 2,3 A

70 %

- fault message "device switches off" (red device lighting)
- acknowledgement of the fault message via central control or directly on the main switch of the device



Class 10A 2,3 A

Class 10A 2,3 A 70 %

Warning and fault message "undervoltage"

- checking the permitted supply voltage by system diagnostics
- warning message "supply voltage" too low
- fault message "device switches off" (red device lighting)
- acknowledgement of the fault message via central control or directly on the main switch of the device

Warning and fault message "asymmetry"

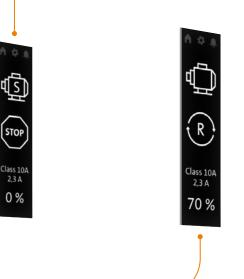
- checking the symmetry of the currents by system diagnostics
- warning message "asymmetry supply" or "asymmetry load" (yellow device lighting)
- fault message "device switches off" (red device lighting)
- acknowledgement of the fault message via central control or directly on the main switch of the device

ALL ON THE SCREEN: THE DISPLAY OF THE MOTUS®C14 CONNECT PLUS



Warning message "STOP"

- the warning message indicates that there is no safety release and that the motor cannot be switched on
- if there is no safety release during operation, the device switches off the motor



Operating message

- motor on
- motor in direct rotation
- tripping characteristic "Class 10A"
- rated current "2.3 A"
- motor load "70 %"

Operating message

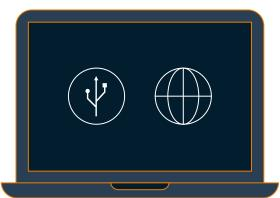
- motor on soft start
- motor in reverse rotation
- tripping characteristic "Class 10A"
- rated current "2.3 A"
- motor load "70 %"

Class 10A 2,3 A

70 %

THE SIGNALLING OF THE MOTUS®C14





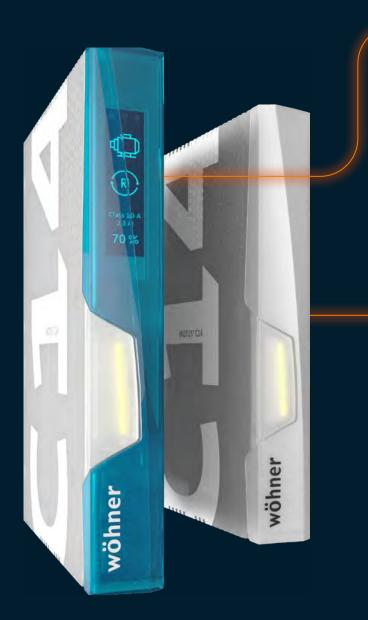
The fault messages can be retrieved via the ServiceTool, transmitted via the communication interface or evaluated via analogue relay outputs.

In manual operation white signalling on the button. Yellow signalling on the device alternately up or down. Message displays direct or reverse rotation. Up: Up: STOP Down: Down: Maintenance

> White signalling on the button. Yellow signalling on the device alternately up or down. Service message on the display.

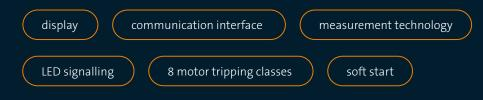
Red signalling on the button and on the device up or down, depending on the type of error. Relevant warning message on the display. These errors cause the device being switched off.

DEVICE VERSIONS



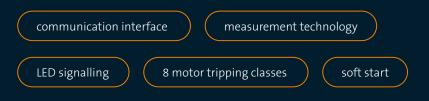
MOTUS®C14 CONNECT PLUS

The premium version is available in currents 2.6 A, 6.6 A and 12.0 A. It can be used for motors IE2, IE3 and IE4 as direct and reversing starter or for switching 1-pole or 3-pole resistive loads. Using the display and the arrow keys, parameterisation can be done directly on the device. Using the communication interface, the device can be directly connected to a PLC and measurement data can be retrieved.



MOTUS®C14 CONNECT

Direct and reversing starter in currents 2.6 A and 6.6 A. Applicable as motor starter for motors IE2, IE3 and IE4, or for switching 1-pole or 3-pole resistive loads. Using communication interface, the device can be directly connected to a PLC and measurement data can be retrieved.



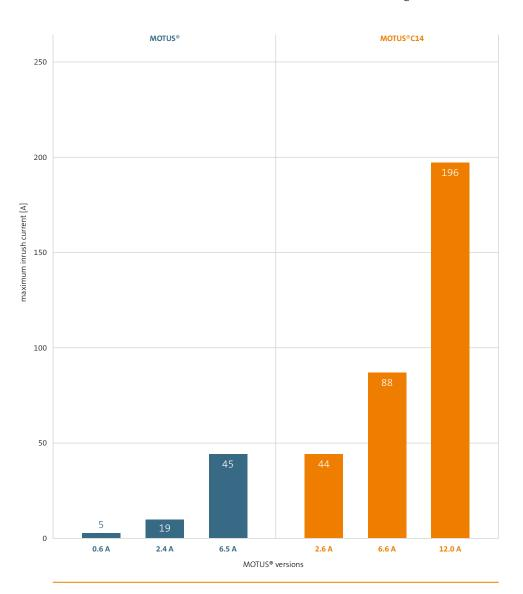


TECHNICAL DETAILS MOTUS®C14

10	C14-TECHNOLOGY	rated operating voltage	130 V - 500 V (IEC) 130 V - 480 V (UL)	
() microseconds	extremely fast switch-off time in case of fault	rated operating current for motors	Connect 2.6 A / 1.1 kW 6.6 A / 3.0 kW	Connect Plus 2.6 A / 1.1 kW 6.6 A / 3.0 kW 12.0 A / 5.5 kW (on request)
		rated operating current for resistive loads	Connect 2.6 A / 1.8 kW 6.6 A / 4.5 kW	Connect Plus 2.6 A / 1.8 kW 6.6 A / 4.5 kW 12.0 A / 8.3 kW (on request)
2000	FUSE-LINK	short-circuit resistance	100 kA, coordination type	e 2
		control voltage	24 V DC	
्र microseconds	switch-off time in case of fault	electrical switching cycles	> 30 million	
		connection plugs		nm² (solid, flexible) / AWG 24 - 16 ² (solid, flexible) / AWG 24 - 14
5000	CIRCUIT BREAKER	dimensions (w x h x d)	CrossBoard®: 22.5 x 160 : 30Compact: 22.5 x 160 x 60Classic: 22.5 x 200 x 1:	: 130 mm + 14 mm adapter
(d) microseconds	switch-off time in case of fault	approvals	IEC / EN 60947-4-2 / -3 UL listed	
			types FuSi (functional sat	fety) and ATEX on request

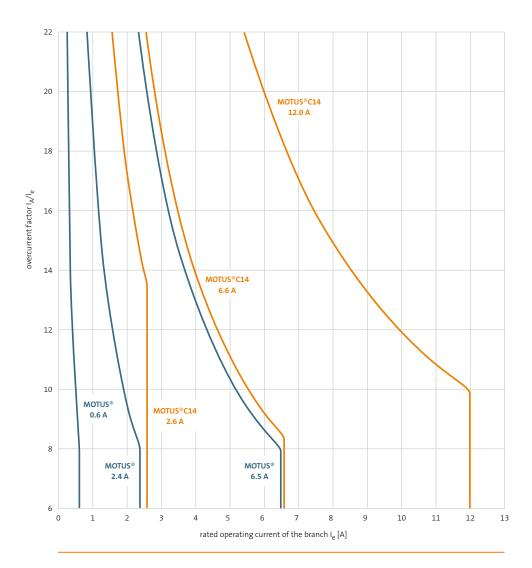
MAXIMUM INRUSH CURRENTS OF THE VERSIONS MOTUS[®] | MOTUS[®]C14

Bar chart shows the maximum inrush currents in cold state for a single start



CURRENT CHARACTERISTICS OF THE VERSIONS MOTUS[®] | MOTUS[®]C14

Permissible repeatable overcurrent factor to rated operating current (AC-53a)



BASIC SYSTEMS

The MOTUS®C14 product series is equipped with a CrossLink® interface and can therefore be used on all Wöhner basic systems. It can be directly connected to the CrossBoard® and with basic system adapter also to the other systems 30Compact, 60Classic, 185Power and Panel.




CrossBoard[®]



30Compact



60Classic





Panel

MOTUS®C14 CrossBoard

MOTUS [®] C14 Connect Plus - Elec with IO-Link interface, with disp	tronic motor starter, 3-pole, for motors IE2, IE3, IE4 or resistive loads,
Part No.	Туре
36258	electronic unit direct and reversing starter 0.1 - 2.6 A / switch for resistive loads 0.1 - 2.6 A
36262	electronic unit direct and reversing starter 0.1 - 6.6 A / switch for resistive loads 0.1 - 6.6 A
36266 (on request)	electronic unit direct and reversing starter 0.1 - 12.0 A / switch for resistive loads 0.1 - 12.0 A

 $MOTUS^{\circ}C14\ Connect\ -\ Electronic\ motor\ starter,\ 3-pole,\ for\ motors\ IE2,\ IE3\ and\ IE4\ or\ resistive\ loads,\ with\ IO-Link\ interface,\ with\ CrossLink^{\circ}\ interface$

Part No.	Туре
36246	electronic unit direct and reversing starter 0.1 - 2.6 A / switch for resistive loads 0.1 - 2.6 A
36250	electronic unit direct and reversing starter 0.1 - 6.6 A / switch for resistive loads 0.1 - 6.6 A

starter current ratings valid for motors IE2



MOTUS®C14 30Compact

MOTUS®C14 Connect Plus - Electronic motor starter, 3-pole, for motors IE2, IE3, IE4 or resistive loads, with IO-Link interface, with display, with CrossLink®Technology

Part No.	Туре
36256	direct and reversing starter 0.1 - 2.6 A / switch for resistive loads 0.1 - 2.6 A
36260	direct and reversing starter 0.1 - 6.6 A / switch for resistive loads 0.1 - 6.6 A
36264 (on request)	direct and reversing starter 0.1 - 12.0 A / switch for resistive loads 0.1 - 12.0 A

MOTUS®C14 Connect - Electronic motor starter, 3-pole, for motors IE2, IE3, IE4 or resistive loads,

with IO-Link Interface, with Cros	sslink®lechnology
Part No.	Туре
36244	direct and reversing starter 0.1 - 2.6 A / switch for resistive loads 0.1 - 2.6 A
36248	direct and reversing starter 0.1 - 6.6 A / switch for resistive loads 0.1 - 6.6 A

starter current ratings valid for motors IE2



MOTUS[®]C14 60Classic

MOTUS [®] C14 Connect Plus - Elec with IO-Link interface, with disp	tronic motor starter, 3-pole, for motors IE2, IE3, IE4 or resistive loads, Jay, with CrossLink®Technology
Part No.	Туре
36257	direct and reversing starter 0.1 - 2.6 A / switch for resistive loads 0.1 - 2.6 A
36261	direct and reversing starter 0.1 - 6.6 A / switch for resistive loads 0.1 - 6.6 A
36265 (on request)	direct and reversing starter 0.1 - 12.0 A / switch for resistive loads 0.1 - 12.0 A

MOTUS®C14 Connect - Electronic motor starter, 3-pole, for motors IE2, IE3, IE4 or resistive loads, with IO-Link interface, with CrossLink®Technology

Part No.	Туре
36245	direct and reversing starter 0.1 - 2.6 A / switch for resistive loads 0.1 - 2.6 A
36249	direct and reversing starter 0.1 - 6.6 A / switch for resistive loads 0.1 - 6.6 A

starter current ratings valid for motors IE2



MOTUS®C14 Panel

MOTUS®C14 Connect Plus - Electronic motor starter, 3-pole, for motors IE2, IE3, IE4 or resistive loads, with IO-Link interface, with display, with CrossLink®Technology

Part No.	Туре
36255	direct and reversing starter 0.1 - 2.6 A / switch for resistive loads 0.1 - 2.6 A
36259	direct and reversing starter 0.1 - 6.6 A / switch for resistive loads 0.1 - 6.6 A
36263 (on request)	direct and reversing starter 0.1 - 12.0 A / switch for resistive loads 0.1 - 12.0 A

MOTUS®C14 Connect - Electronic motor starter, 3-pole, for motors IE2, IE3, IE4 or resistive loads,

with IO-Link Interface, with Cros	sslink* lechnology
Part No.	Туре
36243	direct and reversing starter 0.1 - 2.6 A / switch for resistive loads 0.1 - 2.6 A
36247	direct and reversing starter 0.1 - 6.6 A / switch for resistive loads 0.1 - 6.6 A

starter current ratings valid for motors IE2



PRODUCT DATA BROOME10[®] | MOTUS[®] | OMUS[®]

BROOME10[®]CrossBoard

 BROOME10° CrossBoard - Power supply,

 with CrossLink° interface*

 Part No.
 Type

 36200
 24 V DC, 10.0 A, with push-in terminals

* BROOME20 CrossBoard[®] - Power supply 20.0 A on request



MOTUS®CrossBoard

MOTUS[®] CrossBoard - Hybrid motor starter, 3-pole, with reversing function, for motors IE2, IE3, IE4 or resistive loads, with CrossLink[®] interface

Part No.	Туре
36109	electronic unit direct and reversing starter 0.075 - 0.6 A / switch for resistive loads 0.075 - 0.6 A
36110	electronic unit direct and reversing starter 0.18 - 2.4 A / switch for resistive loads 0.18 - 2.4 A
36111	electronic unit direct and reversing starter 1.5 - 6.5 A / switch for resistive loads 1.5 - 9.0 A

MOTUS®CrossBoard - Hybrid motor starter, 3-pole, with reversing function, for motors IE2, IE3, IE4 or resistive loads, with IO-Link interface, with CrossLink® interface

Part No.	Туре
36130	electronic unit direct and reversing starter 0.18 - 3.0 A / switch for resistive loads 0.18 - 3.0 A
36131	electronic unit direct and reversing starter 1.5 - 7.0 A / switch for resistive loads 1.5 - 9.0 A



starter current ratings valid for motors IE2

OMUS®CrossBoard

 OMUS®CrossBoard - Hybrid switch for resistive loads, 3- or 1-pole switchable,

 with CrossLink® interface
 Type

 Part No.
 Type

 36154
 switch for resistive loads 25.0 A, for applications IEC

 36159
 switch for resistive loads 20.0 A, for applications UL



PRODUCT DATA MOTUS[®] | OMUS[®]

MOTUS®60Classic

Part No.	Туре
36102	direct and reversing starter 0.075 - 0.6 A / switch for resistive loads 0.075 - 0.6 A
36105	direct and reversing starter 0.18 - 2.4 A / switch for resistive loads 0.18 - 2.4 A
36108	direct and reversing starter 1.5 - 6.5 A / switch for resistive loads 1.5 - 9.0 A

Part No.	Туре
36125	direct and reversing starter 0.18 - 3.0 A / switch for resistive loads 0.18 - 3.0 A
36128	direct and reversing starter 1.5 - 7.0 A / switch for resistive loads 1.5 - 9.0 A

starter current ratings valid for motors IE2

OMUS[®]60Classic

 OMUS®60Classic - Hybrid switch for resistive loads, 3- or 1-pole switchable,

 with CrossLink®Technology

 Part No.
 Type

 36153
 switch for resistive loads 25.0 A, for applications IEC

switch for resistive loads 20.0 A	Α.	for	applications UL	

MOTUS®Panel

36158

MOTUS®Panel - Hybrid motor starter, 3-pole, with reversing function, for motors IE2, IE3, IE4 or resistive loads, with CrossLink®Technology		
Part No.	Туре	
36100	direct and reversing starter 0.075 - 0.6 A / switch for resistive loads 0.075 - 0.6 A	
36103	direct and reversing starter 0.18 - 2.4 A / switch for resistive loads 0.18 - 2.4 A	
36106	direct and reversing starter 1.5 - 6.5 A / switch for resistive loads 1.5 - 9.0 A	

MOTUS®Panel - Hybrid motor starter, 3-pole, with reversing function, for motors IE2, IE3, IE4 or resistive loads, with IO-Link interface, with CrossLink®Technology

Part No.	Туре
36123	direct and reversing starter 0.18 - 3.0 A / switch for resistive loads 0.18 - 3.0 A
36126	direct and reversing starter 1.5 - 7.0 A / switch for resistive loads 1.5 - 9.0 A

starter current ratings valid for motors IE2








ON PRINCIPLE SUSTAINABLE

Wöhner as a family owned company with a tradition of more than 90 years is committed to sustainable development. In view of the rapid global climate change and the need for new ecological solutions we make our contribution to sustainability with products for the future.

Our products meet the requirements of our customers in the best possible way. These requirements nowadays include the observance of sustainability criteria. We therefore take into consideration specifically and systematically sustainability aspects in our supply chains, in our production processes and in our products.

In addition, the MOTUS[®]C14 uses the latest technologies that account for its high energy efficiency.



PRETTY SMART! OUR CONFIGURATOR



CONFIGURATOR

- 3D planning tool with realistic appearance
- guidance by technical parameters
- technical documentation

Try out our configurator: https://qrco.de/configurator-en

AUGMENTED REALITY

- presentation of a virtual control cabinet in a real room
- import of projects planned by yourself in the configurator possible

Further information about the **MOTUS®C14** can be found at www.motus-c14.com

Wöhner GmbH & Co. KG Elektrotechnische Systeme Mönchrödener Straße 10 96472 Rödental Germany

Phone +49 9563 751-0 info@woehner.com woehner.com

PIB 02-02-2021-EN-oBV